

SCIENTIFIC TECHNICAL SERVICES

GfE Fremat GmbH Diagnostics Services

METALLOGRAPHY

Sample preparation

- abrasive cutting machinery
- cold, warm and UV embedding
- grinding and polishing using a semi-automatic preparation technique
- material-specific microstructural contrasting/etching (chemical)

Our preparation has the aim of achieving the best possible quality including a high rate of reproducibility and the efficient utilization of time and materials.






Evaluation and documentation

Light microscopy with modern image archiving

- digital camera (macro photography)
- stereomicroscopy
- light microscopy bright field, dark field, polarized light, fluorescence contrast, differential interference contrast
- reporting in digital and paper form
- determination of coating thickness*
- grain size analysis*
- corrosion tests*
- client support and consultation by the responsible employee or a team of experienced company staff
- * in accredited field

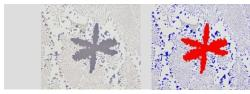
Quantitative Metallography

 analysis software Grain size analysis of single and multiphase materials. Analysis of phase fractions and porosities etc.









AMG TITANIUM

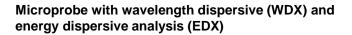
GfE Fremat GmbH Gewerbegebiet Süd 20, 09618 Brand-Erbisdorf, Germany GfE Metalle und Materialien GmbH Höfener Str. 45, 90431 Nürnberg Germany

www.amg-titanium-de.com

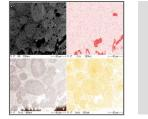
MICROANALYSIS


Scanning electron microscopy

- investigations of surfaces and micro-sections by means of high magnification
- elemental scanning maps
- linescans
- energy dispersive analysis (EDX)



- element determination by means of high resolution
- elemental scanning maps
- linescans







MATERIAL TESTING

- hardness measurements based on various methods (HV*, HB*, HM, HRC)
- tensile* and pressure tests
- adhesion tests*
- heat treatment in laboratory annealing systems with temperature regulation and monitoring
- roughness measurement for the determination of surface characteristics
- * in accredited field



PHYSICAL EXAMINATIONS

In the physical laboratory spray powders, sprayed layers and other materials are characterized by different methods:

- laser diffraction (wet/dry)
- density determination (bulk, tapped or hydrostatic density)
- flowability
- dilatometric measurements up to 1600 °C

